

Medium Chess Puzzle # 0069

By

G Bud Games https://gbud.in

November 10, 2021

Access the latest version of this article at $\rm https://gbud.in/blog/game/chess/medium-chess-puzzleo069.html$

Contents

Medium Chess puzzle $\#$ 0069 - Gain opponent's rook	4
Medium chess puzzle 0069 \ldots \ldots \ldots \ldots \ldots \ldots \ldots	4
Solution to medium chess puzzle 0069	5
Solution $1 \ldots \ldots$	5
Right moves for the solution to the medium chess puzzle 0069	8
Explanation for the moves	8
Categories of medium chess puzzle 0069	9
How to view the solution to medium chess puzzle 0069	9
How to get help for moves in the medium chess puzzle 0069	10
Play chess for free	11

List of Figures

1	Solve this medium chess puzzle 0069. Gain opponent's rook @ https://gbud.in/g0nz2m2	4
2	Solve this medium chess puzzle online with solution @	т
2	https://gbud.in/g0nz2m2	4
3	Initial board position of medium chess puzzle 0069	т 5
4	Nxf3+ - Your knight sacrifices itself to gain the rook later.	0
т	With this check, since the king is unable to move, the pawn	
	is forced to capture your knight.	6
5	exf3 - Pawn from e file captures your knight. This is a	0
0	zugzwang move	6
6	Bxf3 - Your bishop captures the pawn and forks the oppo-	0
0	nent's queen and rook at the same time. Opponent's queen	
	will not capture your bishop since it is supported by the	
	queen.	7
7	Qc2 - Opponent realised that they will lose one piece among	•
	queen and rook. They moved the queen out of fork since	
	the queen is more valuable than a rook	7
8	Bxh1 - Your bishop captures the opponent's hanging rook.	
	This is how you can gain a rook.	8
9	Click the solution button to view solutions @ https://gbud.	
	in/g0nz2m2	9
10	Click the help button to get help on next move @ https:	
	//gbud.in/g0nz2m2	10
11	Solve more medium puzzles @ https://gbud.in/chsmdpz .	10
12	Solve other puzzles @ https://gbud.in/chsgppz	10

Access the latest version of this article at $\rm https://gbud.in/blog/game/chess/medium-chess-puzzleo069.html$

13	Play chess online for free. Solve puzzles and play with friends	11
14	Solve this puzzle online by scanning this QR code or go to	
	the link below	12

Access the latest version of this article at https://gbud.in/blog/game/chess/medium-chess-puzzles/medium-chess-puzzle-0069.html

Medium Chess puzzle # 0069 - Gain opponent's rook

Solve this medium chess puzzle and improve your chess games through improvement of your chess strategies and chess tactics.

Puzzle No : 0069

Difficulty level : medium

Description : Gain opponent's rook

Next Move : Black

Player level : Intermediate

Short URL for puzzle : https://gbud.in/g0nz2m2

Medium chess puzzle 0069




Figure 1: Solve this medium chess puzzle 0069. Gain opponent's rook @ https://gbud.in/g0nz2m2



Figure 2: Solve this medium chess puzzle online with solution @ https://gbud.in/g0nz2m2

Solution to medium chess puzzle 0069

At this puzzle, next move is by Black. The objective of the puzzle is to gain opponent's rook.

See the interactive solution at the puzzle page

Solution 1

Initial board position This is the initial board position of medium chess puzzle 0069.




Figure 3: Initial board position of medium chess puzzle 0069

 ${\bf Move \ 1} \quad {\rm Move \ by \ black}$

Access the latest version of this article at https://gbud.in/blog/game/chess/medium-chess-puzzleo0069.html



Figure 4: Nxf3+ - Your knight sacrifices itself to gain the rook later. With this check, since the king is unable to move, the pawn is forced to capture your knight.






Figure 5: exf3 - Pawn from e file captures your knight. This is a zugzwang move

Move 3 Move by black

Access the latest version of this article at https://gbud.in/blog/game/chess/medium-chess-puzzleo0069.html




Figure 6: Bxf3 - Your bishop captures the pawn and forks the opponent's queen and rook at the same time. Opponent's queen will not capture your bishop since it is supported by the queen.

Move 4 Move by white




Figure 7: Qc2 - Opponent realised that they will lose one piece among queen and rook. They moved the queen out of fork since the queen is more valuable than a rook

Move 5 Move by black

Access the latest version of this article at https://gbud.in/blog/game/chess/medium-chess-puzzles/medium-chess-puzzle-0069.html




Figure 8: Bxh1 - Your bishop captures the opponent's hanging rook. This is how you can gain a rook.

Right moves for the solution to the medium chess puzzle 0069

Based on the objective of the puzzle, you have to make the right moves. Following are the right moves

1. Nxf3+, Bxf3, Bxh1

Explanation for the moves

- 1. Nxf3+ Your knight sacrifices itself to gain the rook later. With this check, since the king is unable to move, the pawn is forced to capture your knight.
- 2. Bxf3 Your bishop captures the pawn and forks the opponent's queen and rook at the same time. Opponent's queen will not capture your bishop since it is supported by the queen.
- 3. Bxh1 Your bishop captures the opponent's hanging rook. This is how you can gain a rook.
- 4. exf3 Pawn from e file captures your knight. This is a zugzwang move
- 5. Qc2 Opponent realised that they will lose one piece among queen and rook. They moved the queen out of fork since the queen is more valuable than a rook
- 6. For right move You have lost a knight but gained a knight and a rook. It was an advantage in terms of material

7. For wrong move - You could have sacrificed your knight to gain the rook by a bishop fork. Try again

Categories of medium chess puzzle 0069

This medium chess puzzle falls in these categories.

- 1. Medium chess puzzles
- 2. Gain puzzles in chess
- 3. Fork puzzles in chess
- 4. Strategy puzzles in chess
- 5. Zugzwang puzzles in chess
- 6. Knight puzzles in chess
- 7. Bishop puzzles in chess

How to view the solution to medium chess puzzle 0069

To view the solution to this puzzle, follow the steps given below

- 1. Go to the puzzle page
- 2. Click the solution button (Key as shown below) to view the solution



Figure 9: Click the solution button to view solutions @ https://gbud.in/g0nz2m2

How to get help for moves in the medium chess puzzle 0069

To get help or the possible next moves in the puzzle, , follow the steps given below

- 1. Go to the puzzle page
- 2. Click the help button (exclamation mark as shown below) to get help or suggestion on next possible move



Figure 10: Click the help button to get help on next move @ https://gbud. in/g0nz2m2



Figure 11: Solve more medium puzzles @ https://gbud.in/chsmdpz



Figure 12: Solve other puzzles @ https://gbud.in/chsgppz

© GBud Games. https://gbud.in

Play chess for free



Figure 13: Play chess online for free. Solve puzzles and play with friends

Play chess for free at https://gbud.in/chs

We present you a platform to play chess online with friends for free. No need to install any app. You can play chess for free without registration or login.

Simple. You can do several chess related activities.

- 1. solve chess puzzles
- 2. learn about chess
- 3. play chess with computer
- 4. play chess with friend
- 5. create your own chess games

© GBud Games. https://gbud.in

Access the latest version of this article at https://gbud.in/blog/game/chess/medium-chess-puzzles/medium-chess-puzzle-0069.html

- 6. fen viewer
- 7. fen editor
- 8. fen generator
- 9. pgn viewer
- 10. chess board editor
- 11. view famous chess games.



Figure 14: Solve this puzzle online by scanning this QR code or go to the link below

https://gbud.in/g0nz2m2

Read the latest article on Medium Chess puzzle # 0069 - Gain opponent's rook by scanning this QR code or click the link

Previous article : « Medium Chess puzzle # 0068 - Mate in 2 moves

Next article : Medium chess puzzles »

Back to top Contact Us

 $\ensuremath{\mathbb{O}}$ GBud Games 2021